

Tropical Commodity Coalition

for sustainable Tea Coffee Cocoa

Cocoa conference European labour unions 15 September 2010, Oberjosbach

'Certification in the cocoa sector'

Mieke van Reenen













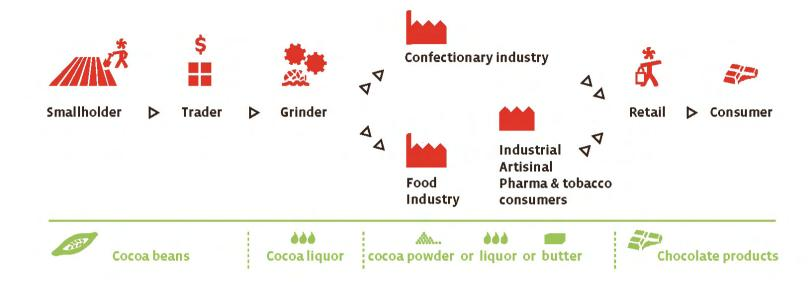








Goal: sustainability in the whole cocoa chain



Different sustainability instruments:

- training
- programs concerning capacity building and child labour
- business codes
- certification standards

Figure 1 'Flower' with inner management cycle and five specific thematic qualities



Methodology used to score the 4 standards systems active in cocoa











focus on smallholders, extra attention for vulnerable stakeholders, strong on social criteria (average focus on gender), minimum price and fixed premium

no full chain coverage, low score on product quality and quantity, available vs sold is low high score on internal management system, strong on environmental criteria, good on social criteria (but no focus on gender), negotiable premium

no full chain coverage, low score on product quality and quantity

UTZ CERTIFIED Good inside

strong on product quality and quantity, good traceability system, full chain coverage, facilitation and guidance on market info, negotiable premium

internal management system not optimal, average focus on environment

OCCANIC FARMING.

strong focus on environment, strong on product quality and quantity, full chain coverage

internal management system not optimal, accessibility is low, difficult code, low score on social criteria

H











cocoa volume 2009 360,000 t/certified 2009: 4,000 t (1.1%) / certified 2012: 30,000 t (12.0%)










cocoa volume 2009 350,000 t / certified 2009: 5,000 t (1.4%) / certified 2012: 100,000 t (28.6%)







HERSHEYS

cocoa volume 2009 170,000 t / certified 2009: 10 t (0.0%) / certified 2012: 855 t (0.5%)







FERRERO

cocoa volume 2009 135,000 t / certified 2009: 0 t (0.0%) / certified 2012: 0 t (0.0%)







成成成成 **** **** ***** **** ***** ******* ***** ***** ****** ***********

***** ********** **表表表表表表表表表表表表表** *********** ********** *********** **** ****

成成成成成成



73,500

交流流流

流流流

*

Amount of trained farmers up to 2009

versus

Ambition of the standards bodies in 2020



5,000 trained farmers

5,000 farmers to be trained






Conclusion:

- Certification is <u>one of</u> the many sustainability instruments; investments are needed in a broader way
- The different standards systems all have their strengths and weaknesses → there is a serious need for cooperation
- Careful for a volume agenda; in the end the farmers and workers should benefit



1 October 2010, TCC conference 'Combining Results'



http://www.teacoffeecocoa.org